

Т

Micro-DC (M12) Series Receptacles

MDC (M12) Series Receptacles

4 & 5 Conductor MDC Series Receptacles



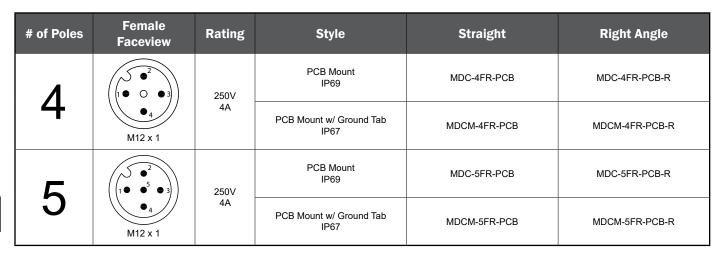
Typical Panel Cutout

12.30 Ø.48

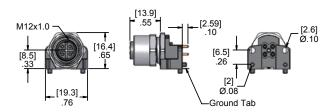
PCB Mount Female Receptacles

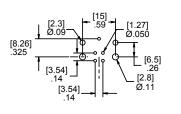
250 Volt, 4 amps

| IP69/IP67 Rating

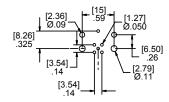


Female Straight





4 Pole Female Straight Layout

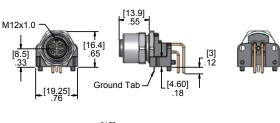


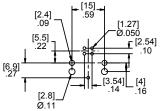
5 Pole Female Straight Layout

Specifications:

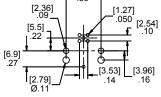
Body:	Polyamide
Contacts:	Copper Alloy with Gold Plating
Shell:	Nickel Plated Brass

Female Right Angle





4 Pole Female Straight Layout



5 Pole Female Straight Layout

1

O-Ring:	NBR
Jam Nut:	Nickel Plated Brass
Temperature:	-40°C to 105°C (-40°F to +221°F)

Typical Panel Cutout

12.30 Ø.48

1-770-534-4585