

## M12 female 90° A-cod. with cable

PUR 4x0.75 gy UL/CSA 1.5m

Female 90° M12, 4-pole

Art-No. 7005 - M12 Lite - (plastic hexagonal screw) on request

with cable sleeves

Plastic housings with good resistance against chemicals and oils.

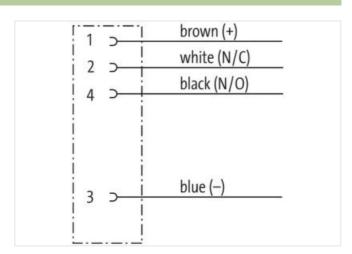
The resistance to aggressive media should be individually tested for your application. Further details on request.

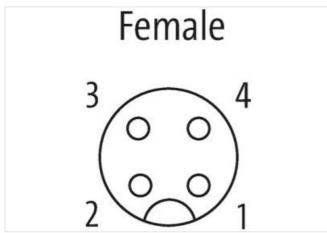
Further cable lengths on request.

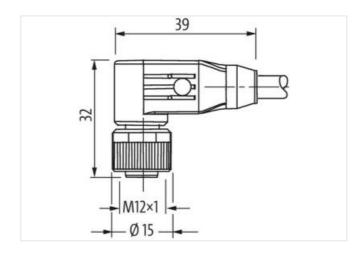
## **Link to Product**

## Illustration









Product may differ from Image









\* only for products with UL/CSA approved cable

Form

12341 Form

**Technical Data** 



stay connected

Operating voltage	max. 250 V AC/DC
Rated surge voltage	2.5 kV
No. of poles	4
Material group	IEC 60664-1, category I
General data	
Mounting method	inserted, tightened
Material (contact)	Copper alloy
Material (contact surface)	Au
Pollution Degree	3
Temperature range	-25+85 °C, depending on cable quality
Cables	
Cable identification	862
Cable Type	3 (PUR)
Approval (cable)	cURus (AWM-Style 20549/10493); CE conform
Cable weight [g/m]	67,1 g
Material (wire)	Cu wire, bare
Resistor (core)	max. 26 Ω/km (20 °C)
Single wire Ø (core)	0.15 mm
Construction (core)	42× 0.15 mm (multi-strand wire class 6)
Diameter (core)	42× 0.15 mm (multi-strand wire class 6)  4× 0.75 mm <sup>2</sup>
	similar to AWG 18
AWG	PP
Material (wire isolation)	
Material property (wire isolation)	CFC-, halogen-, cadmium-, silicone- and lead-free
Shore hardness (wire isolation)	70 ±5 D
Wire-Ø incl. isolation	1.85 mm ±5%
Color/numbering of wires	br, bk, bl, wh
Stranding combination	4 wires twisted
Shield	no
Material (jacket)	PUR
• ,	
Material property (jacket)	CFC-, halogen-, cadmium-, silicone- and lead-free, matt, low-adhesion, machine easy to process, abrasion-resistant, hydrolysis and microbial resistant
Material property (jacket)	resistant, hydrolysis and microbial resistant
Material property (jacket)  Shore hardness (jacket)	resistant, hydrolysis and microbial resistant  90 ±5 A
Material property (jacket)  Shore hardness (jacket)  Outer-Ø (jacket)	resistant, hydrolysis and microbial resistant  90 ±5 A  6.5 mm ±5%
Material property (jacket)  Shore hardness (jacket)  Outer-Ø (jacket)  Color (jacket)	resistant, hydrolysis and microbial resistant  90 ±5 A  6.5 mm ±5%  gray
Material property (jacket)  Shore hardness (jacket)  Outer-Ø (jacket)  Color (jacket)  chemical resistance	resistant, hydrolysis and microbial resistant  90 ±5 A  6.5 mm ±5%  gray  good resistance to oil, gasoline and chemicals (EN 60811-404)
Material property (jacket)  Shore hardness (jacket)  Outer-Ø (jacket)  Color (jacket)  chemical resistance  thermal resistance	resistant, hydrolysis and microbial resistant  90 ±5 A  6.5 mm ±5%  gray  good resistance to oil, gasoline and chemicals (EN 60811-404)  flame retardand UL 1581 Section 1090 (H), CSA FT2 / IEC 60332-2-2
Material property (jacket)  Shore hardness (jacket)  Outer-Ø (jacket)  Color (jacket)  chemical resistance thermal resistance Nominal voltage	resistant, hydrolysis and microbial resistant  90 ±5 A  6.5 mm ±5%  gray  good resistance to oil, gasoline and chemicals (EN 60811-404)  flame retardand UL 1581 Section 1090 (H), CSA FT2 / IEC 60332-2-2  300 V AC
Material property (jacket)  Shore hardness (jacket)  Outer-Ø (jacket)  Color (jacket)  chemical resistance thermal resistance Nominal voltage  Test voltage	resistant, hydrolysis and microbial resistant  90 ±5 A  6.5 mm ±5%  gray  good resistance to oil, gasoline and chemicals (EN 60811-404)  flame retardand UL 1581 Section 1090 (H), CSA FT2 / IEC 60332-2-2  300 V AC  2500 V AC
Material property (jacket)  Shore hardness (jacket)  Outer-Ø (jacket)  Color (jacket)  chemical resistance thermal resistance Nominal voltage  Test voltage  Current load capacity	resistant, hydrolysis and microbial resistant  90 ±5 A  6.5 mm ±5%  gray  good resistance to oil, gasoline and chemicals (EN 60811-404)  flame retardand UL 1581 Section 1090 (H), CSA FT2 / IEC 60332-2-2  300 V AC  2500 V AC  to DIN VDE 0298-4
Material property (jacket)  Shore hardness (jacket)  Outer-Ø (jacket)  Color (jacket)  chemical resistance thermal resistance Nominal voltage  Test voltage  Current load capacity  Temperature range (fixed)	resistant, hydrolysis and microbial resistant  90 ±5 A  6.5 mm ±5%  gray  good resistance to oil, gasoline and chemicals (EN 60811-404)  flame retardand UL 1581 Section 1090 (H), CSA FT2 / IEC 60332-2-2  300 V AC  2500 V AC  to DIN VDE 0298-4  -40+80 °C, (+90 °C at max. 10 000 operating hours)
Material property (jacket)  Shore hardness (jacket)  Outer-Ø (jacket)  Color (jacket)  chemical resistance thermal resistance Nominal voltage  Test voltage  Current load capacity  Temperature range (fixed)  Temperature range (mobile)	resistant, hydrolysis and microbial resistant  90 ±5 A  6.5 mm ±5%  gray  good resistance to oil, gasoline and chemicals (EN 60811-404)  flame retardand UL 1581 Section 1090 (H), CSA FT2 / IEC 60332-2-2  300 V AC  2500 V AC  to DIN VDE 0298-4  -40+80 °C, (+90 °C at max. 10 000 operating hours)  -25+80 °C, (+90 °C at max. 10 000 operating hours)
Material property (jacket)  Shore hardness (jacket)  Outer-Ø (jacket)  Color (jacket)  chemical resistance thermal resistance Nominal voltage  Test voltage  Current load capacity  Temperature range (fixed)  Temperature range (mobile)  Bend radius (fixed)  Bend radius (moving)	resistant, hydrolysis and microbial resistant  90 ±5 A  6.5 mm ±5%  gray  good resistance to oil, gasoline and chemicals (EN 60811-404)  flame retardand UL 1581 Section 1090 (H), CSA FT2 / IEC 60332-2-2  300 V AC  2500 V AC  to DIN VDE 0298-4  -40+80 °C, (+90 °C at max. 10 000 operating hours)  -25+80 °C, (+90 °C at max. 10 000 operating hours)  5× outer Ø
Material property (jacket)  Shore hardness (jacket)  Outer-Ø (jacket)  Color (jacket)  chemical resistance thermal resistance Nominal voltage  Test voltage  Current load capacity  Temperature range (fixed)  Temperature range (mobile)  Bend radius (fixed)	resistant, hydrolysis and microbial resistant  90 ±5 A  6.5 mm ±5%  gray  good resistance to oil, gasoline and chemicals (EN 60811-404)  flame retardand UL 1581 Section 1090 (H), CSA FT2 / IEC 60332-2-2  300 V AC  2500 V AC  to DIN VDE 0298-4  -40+80 °C, (+90 °C at max. 10 000 operating hours)  -25+80 °C, (+90 °C at max. 10 000 operating hours)  5× outer Ø  10× outer Ø
Material property (jacket)  Shore hardness (jacket)  Outer-Ø (jacket)  Color (jacket)  chemical resistance thermal resistance Nominal voltage  Test voltage  Current load capacity  Temperature range (fixed)  Temperature range (mobile)  Bend radius (fixed)  Bend radius (moving)  No. of bending cycles (C-track)	resistant, hydrolysis and microbial resistant  90 ±5 A  6.5 mm ±5%  gray  good resistance to oil, gasoline and chemicals (EN 60811-404)  flame retardand UL 1581 Section 1090 (H), CSA FT2 / IEC 60332-2-2  300 V AC  2500 V AC  to DIN VDE 0298-4  -40+80 °C, (+90 °C at max. 10 000 operating hours)  -25+80 °C, (+90 °C at max. 10 000 operating hours)  5× outer Ø  10× outer Ø  max. 10 Mio. (25 °C)
Material property (jacket)  Shore hardness (jacket)  Outer-Ø (jacket)  Color (jacket)  chemical resistance thermal resistance Nominal voltage  Test voltage  Current load capacity  Temperature range (fixed)  Temperature range (mobile)  Bend radius (fixed)  Bend radius (moving)  No. of bending cycles (C-track)  Travel speed (C-track)	resistant, hydrolysis and microbial resistant  90 ±5 A  6.5 mm ±5%  gray  good resistance to oil, gasoline and chemicals (EN 60811-404)  flame retardand UL 1581 Section 1090 (H), CSA FT2 / IEC 60332-2-2  300 V AC  2500 V AC  to DIN VDE 0298-4  -40+80 °C, (+90 °C at max. 10 000 operating hours)  -25+80 °C, (+90 °C at max. 10 000 operating hours)  5× outer Ø  10× outer Ø  max. 10 Mio. (25 °C)  max. 3 m/s
Material property (jacket)  Shore hardness (jacket)  Outer-Ø (jacket)  Color (jacket)  chemical resistance thermal resistance Nominal voltage  Test voltage  Current load capacity  Temperature range (fixed)  Temperature range (mobile)  Bend radius (fixed)  Bend radius (moving)  No. of bending cycles (C-track)  Travel speed (C-track)  Acceleration (C-track)  Torsion stress	resistant, hydrolysis and microbial resistant  90 ±5 A  6.5 mm ±5%  gray  good resistance to oil, gasoline and chemicals (EN 60811-404)  flame retardand UL 1581 Section 1090 (H), CSA FT2 / IEC 60332-2-2  300 V AC  2500 V AC  to DIN VDE 0298-4  -40+80 °C, (+90 °C at max. 10 000 operating hours)  -25+80 °C, (+90 °C at max. 10 000 operating hours)  5× outer Ø  10× outer Ø  max. 10 Mio. (25 °C)  max. 3 m/s  max. 10 m/s²  ±180°/m
Material property (jacket)  Shore hardness (jacket)  Outer-Ø (jacket)  Color (jacket)  chemical resistance thermal resistance Nominal voltage  Test voltage  Current load capacity  Temperature range (fixed)  Temperature range (mobile)  Bend radius (fixed)  Bend radius (moving)  No. of bending cycles (C-track)  Travel speed (C-track)  Acceleration (C-track)	resistant, hydrolysis and microbial resistant  90 ±5 A  6.5 mm ±5%  gray  good resistance to oil, gasoline and chemicals (EN 60811-404)  flame retardand UL 1581 Section 1090 (H), CSA FT2 / IEC 60332-2-2  300 V AC  2500 V AC  to DIN VDE 0298-4  -40+80 °C, (+90 °C at max. 10 000 operating hours)  -25+80 °C, (+90 °C at max. 10 000 operating hours)  5× outer Ø  10× outer Ø  max. 10 Mio. (25 °C)  max. 3 m/s  max. 10 m/s²
Material property (jacket)  Shore hardness (jacket)  Outer-Ø (jacket)  Color (jacket)  chemical resistance  thermal resistance  Nominal voltage  Test voltage  Current load capacity  Temperature range (fixed)  Temperature range (mobile)  Bend radius (fixed)  Bend radius (moving)  No. of bending cycles (C-track)  Travel speed (C-track)  Acceleration (C-track)  Torsion stress  No. of torsion cycles  Torsion speed	resistant, hydrolysis and microbial resistant  90 ±5 A  6.5 mm ±5%  gray  good resistance to oil, gasoline and chemicals (EN 60811-404)  flame retardand UL 1581 Section 1090 (H), CSA FT2 / IEC 60332-2-2  300 V AC  2500 V AC  to DIN VDE 0298-4  -40+80 °C, (+90 °C at max. 10 000 operating hours)  -25+80 °C, (+90 °C at max. 10 000 operating hours)  5× outer Ø  10× outer Ø  max. 10 Mio. (25 °C)  max. 3 m/s  max. 10 m/s²  ±180°/m  max. 2 Mio. (25 °C)  35 cycles/min
Material property (jacket)  Shore hardness (jacket)  Outer-Ø (jacket)  Color (jacket)  chemical resistance thermal resistance Nominal voltage  Test voltage  Current load capacity  Temperature range (fixed)  Temperature range (mobile)  Bend radius (fixed)  Bend radius (moving)  No. of bending cycles (C-track)  Travel speed (C-track)  Acceleration (C-track)  Torsion stress  No. of torsion cycles	resistant, hydrolysis and microbial resistant  90 ±5 A  6.5 mm ±5%  gray  good resistance to oil, gasoline and chemicals (EN 60811-404)  flame retardand UL 1581 Section 1090 (H), CSA FT2 / IEC 60332-2-2  300 V AC  2500 V AC  to DIN VDE 0298-4  -40+80 °C, (+90 °C at max. 10 000 operating hours)  -25+80 °C, (+90 °C at max. 10 000 operating hours)  5× outer Ø  10× outer Ø  max. 10 Mio. (25 °C)  max. 3 m/s  max. 10 m/s²  ±180°/m  max. 2 Mio. (25 °C)