

EXACT12, 8XM12, 4 POLE MOULDED CABLE

15.0m PUR/PVC 8x0,34+3X0.75, UL/CSA

PUR/PVC 8-way, 4-pole 15.0 m

Further cable lengths on request.

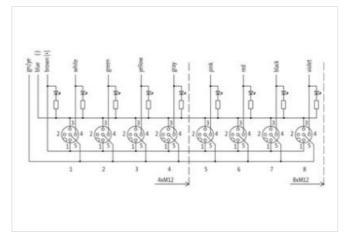
Plastic housings with good resistance against chemicals and oils.

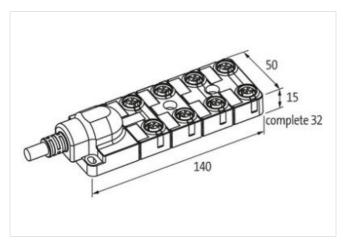
The resistance to aggressive media should be individually tested for your application. Further details on request.

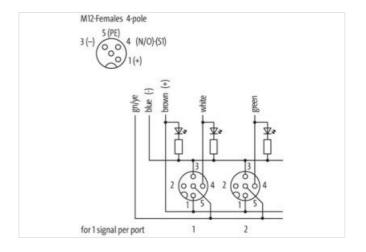
Link to Product

Illustration









Product may differ from Image



Technical Data	
Operating voltage	24 V DC
Operating current per contact	max. 4 A
Locking of ports	Screw thread (M12×1 mm)
Protection	IP65/IP67

The information in this brochure has been compiled with the utmost care.

Liability for the correctness completeness and topicality of the information is restricted to gross negligence. Version: 2022-11-13



stay connected

Housing	Plastic, flame retardant
General data	
Temperature range	-20+70 °C, depending on cable quality
Cables	
No./diameter of wires	9., 0.24 + 2., 0.75 mm²
Wire isolation	8× 0.34 + 3× 0.75 mm² PVC
	2 Mio.
C-track properties Outer Ø	2 Mill. 8.1 mm ±5%
Cable identification	362
Cable Type	2 (PUR/PVC)
Approval (cable)	UL (AWM-Style 20549/1731), CE conform
Cable weight [g/m]	115,5 g
Material (wire)	· · · · · · · · · · · · · · · · · · ·
	Cu wire, bare
Resistor (core)	max. 57 Ω/km (0.34 mm²), max. 26 Ω/km (0.75 mm²); (20 °C)
Single wire Ø (core)	0.15 mm (0.34 mm²); 0.2 mm (0.75 mm²)
Construction (core) Diameter (core)	19× 0.15 mm (0.34 mm²); 24× 0.2 mm (0.75 mm²); (multi-strand wire class 5) 8× 0.34 + 3× 0.75 mm²
AWG	similar to AWG 22 (0.34 mm²); similar to AWG 18 (0.75 mm²)
Material (wire isolation)	PVC
Material (wire isolation) Material property (wire isolation)	CFC-, cadmium-, silicone- and lead-free
Shore hardness (wire isolation)	43 ±5 D
Wire-Ø incl. isolation	1.3 mm ±5% (0.34 mm²); 1.8 mm ±5% (0.75 mm²)
Color/numbering of wires Shield	wh, vi, gn, ye, gr, pk, rd, bk+br, bl, gnye longitudinally striped
	no PUR/PVC
Material (jacket) Outer-Ø (jacket)	8.1 mm ±5%
Color (jacket) Jacket Color	gray
	gray
chemical resistance	good resistance to oil, gasoline and chemicals (EN 60811-404) U0/U 300/300 V AC
Nominal voltage	2000 V AC
Test voltage	to DIN VDE 0298-4
Current load capacity Temperature range (fixed)	-30+80 °C
<u> </u>	-30+80 °C
Temperature range (fixed)	
Temperature range (mobile)	-5+70 °C
Temperature range (mobile) Bend radius (fixed)	-5+70 °C
	5× outer Ø
Bend radius (moving)	10x outer Ø
Bend radius (moving)	10x outer Ø
No. of bending cycles (C-track) Travel speed (C-track)	max. 2 Mio. (25 °C) max. 2 m/s
Acceleration (C-track)	max. 2 m/s max. 10 m/s ²
Material (jacket)	PUR/PVC (UL/CSA)
	1 0111 VO (0L/00A)
Contact Layout	
PIN 1	(+)
PIN 3	(-)
PIN 4	(NO)/(S1)
PIN 5	(Earth)
	LED (green): Power / LED (yellow): (S1)